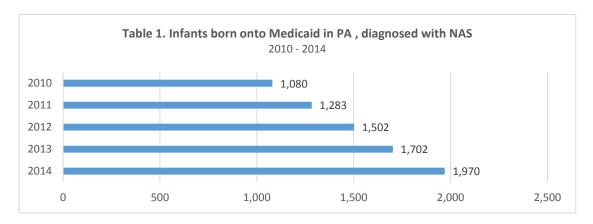


PO Box 396 Bernville, PA 19506 610-488-5059 contact@C4CJ.org www.C4CJ.org

### Background on the population of children central to the March 29th roundtable

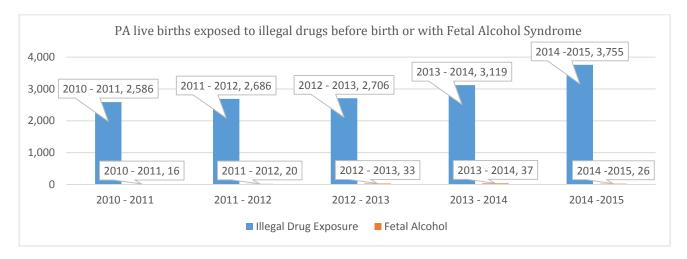
**Substance-exposed infants:** An infant can be exposed prenatally to illegal substances (e.g., heroin) and legal substances that are prescribed and taken as directed (e.g., prescribed pain medicine), including substances that are part of medication-assisted treatment for the pregnant woman with a substance use disorder (e.g., Methadone and Buprenorphine). Infants are also exposed to other legal substances like alcohol or tobacco products that can impact health and development. Assessing the number of infants affected by opioids, including those legally prescribed as part of medication-assisted treatment, is difficult to ascertain. Some perspective is gained by examining data about the number of infants diagnosed with Neonatal Abstinence Syndrome (NAS). More than 7,500 infants were born onto Medicaid and diagnosed with Neonatal Abstinence Syndrome (NAS) in Pennsylvania between 2010 and 2014 (*Table 1*). In 2014, NAS diagnosed infants represented approximately 3 percent (n=1,970) of the babies born onto Medicaid (n=64,001) in Pennsylvania and the average length of stay (ALOS) in an inpatient setting immediately following the infant's birth was 15.53 days. Sixty one infants born onto Medicaid and diagnosed with NAS, between 2010 and 2014, died before celebrating their 1st birthday.



Separate from the Medicaid specific data, hospitals submit data to the PA Department of Health (DOH) through the Annual Hospital Questionnaire. Infant/Neonatal Services and Utilization data specific to the

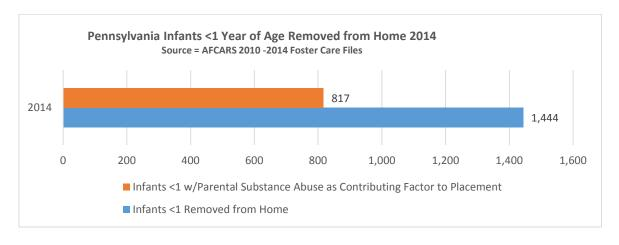
<sup>&</sup>lt;sup>1</sup> This document identifies the number of infants born onto Medicaid that were diagnosed with Neonatal Abstinence Syndrome (NAS) in Pennsylvania between calendar years 2010 and 2014. The data was obtained through a Right to Know (RTK) request filed with the Pennsylvania Department of Human Services (DHS) in September 2015. PA DHS supplied the data on January 15, 2016. PA DHS supplied the data about the number of infants born onto Medicaid and having the diagnosis code of 779.5 (Neonatal withdrawal symptoms from maternal use of drugs of addiction).

number of Live Births Exposed to Illegal Drugs Before Birth and the number of Live Births with Fetal Alcohol Syndrome is captured in the chart below. <sup>2</sup> Not readily understood is the interplay between this data and the earlier cited NAS data or the degree to which these births trigger a referral from a health care provider to the child welfare agency in order to develop a Plan of Safe Care, as required by federal CAPTA. The data for 2014-2015 indicates that Erie County recorded the highest number of live births where the infant was exposed to illegal drugs before birth with 393 births. Erie was followed by Philadelphia (388), Allegheny (385), Montgomery (267), Dauphin (254), Delaware (193), Franklin (175), Luzerne (138), Cambria (125), and York (122).



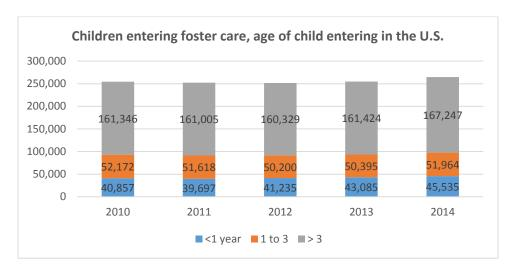
### Children birth to 3 placed in foster care related to parental substance abuse: Many

Pennsylvania infants become involved with the formal child welfare system and many are placed in foster care. Child welfare involvement and foster care placement can be precipitated by parental substance use that has led to harm or puts the infant at imminent risk of harm. There is no specific reliable measure of how many infants have been removed from home and placed in foster care due to parental substance use let alone how many of such placements then are directly related to opioid abuse. Still, the federal Adoption and Foster Care Analysis and Reporting System (AFCARS) data does provide some insight. In 2014, more than 1,400 infants in Pennsylvania were removed from home and 817 (more than 56 percent of those removed) had parental substance abuse as a contributing factor to placement.



<sup>&</sup>lt;sup>2</sup>http://www.statistics.health.pa.gov/HealthStatistics/HealthFacilities/HospitalReports/Pages/HospitalReports.aspx#.VtHF ecAo454

Review of the most recent (2014) AFCARS data for all 50 states proves eye-opening. In 2014, the number of children in foster care across America increased by 3.5 percent. 264,746 children entered foster care, including 45,535 infants. More than a third of the children entering foster care in the United States were three years of age or younger. Again, it proves difficult to reliably state how many of these children are entering care because of parental substance abuse. It also, however, is important to recognize that given the significant body of research about the importance of brain development and early childhood, these numbers merit an intentional response whatever the catalyst for young children entering foster care.



<u>Children who have died or nearly-died:</u> A diagnosis of NAS, in and of itself, is rarely fatal and yet some NAS diagnosed infants and other substance-exposed infants have died in Pennsylvania in that critical first year of life linked, in part, to existing medical conditions but also as a consequence of the child and family's life circumstances. Examples include:

- A 2-month-old died in Beaver County in March 2015. According to the PA DHS, the child died "as a result of serious physical neglect" after the victim child, the mother and the child's sibling "were all sleeping in the mother's bed." Initially all tests were "inconclusive" and the child's death "appeared to be accidental." A later toxicology report issued in July 2015, "indicated the child died from Methadone poisoning, and the child's death was ruled a homicide." A
- ➤ A 1-month-old died in Carbon County in October 2014 due to hazardous sleep conditions while in the same bed with his mother. The baby and mother were both prescribed Methadone, but on the night of his death his mother used other non-prescribed drugs as well.
- A 3-month-old died in Fayette County in March 2014. PA DHS' summary notes that the "mother had fresh track marks and has a long history of heroin addiction." Also that the mother had been prescribed Subutex and the infant "tested positive for this at birth."
- ➤ A 7-week-old infant died in Lackawanna County in January 2015. According to PA DHS, the baby was born "drug addicted." 6

<sup>&</sup>lt;sup>3</sup> http://www.dhs.pa.gov/cs/groups/webcontent/documents/report/c 219870.pdf

<sup>&</sup>lt;sup>4</sup> Ibid.

<sup>&</sup>lt;sup>5</sup> http://www.dhs.pa.gov/cs/groups/webcontent/documents/document/c\_211247.pdf

<sup>&</sup>lt;sup>6</sup> 2015 1<sup>st</sup> Quarter Fatalities/Near Fatalities published by the Pennsylvania Department of Human Services, page 2. Retrieved at http://www.dhs.state.pa.us/cs/groups/webcontent/documents/document/c 211247.pdf.

Additional insight is found within a report released from the PA State Coroners Association. In it the state's coroners reveal that in 2014 "at least 2,489 individuals" died from "drug related deaths." The report further notes, "The age of the deceased ranges from 4 months to 85 years of age." Pennsylvania's Annual Child Abuse Report published by the PA Department of Human Services' (DHS) also proves revealing. This report and information from the media provide some added, but still limited, lens into the degree to which children are dying or nearly-dying linked to drug ingestions and/or child abuse where there is a history of parental substance use. Examples in recent years include:

- **Armstrong:** Media reports revealed that an 11-year-old boy died in December 2015. The "results of an autopsy and toxicology test showed he had overdosed on methadone, a powerful prescription painkiller." The boy's mother, who was prescribed the methadone, has been criminally charged.8
- **Bucks:** A 2-year-old boy died in October 2014. An autopsy was conducted the following day, where 1200 mg of Oxycodone was found in the boy's system. According to the forensic pathologist, the child died from three times the amount of Oxycodone it would take to kill an average adult.<sup>9</sup>
- **Crawford:** It was 2012 when a 3-year-old died "as a result of ingesting his father's medication." At the hospital, "blood testing was conducted and it was determined that the child had ingested methadone." Initially the father said he had been prescribed the methadone for at-home use, but "later admitted to illegally obtaining the methadone from a friend."
- **Delaware:** An 11-month-old infant died "due to an acute heroin overdose." The family was known to the children and youth agency after the deceased child was born and the mother "tested positive for opiates."
- **Erie:** A 10-month-old infant nearly died in 2012. According to PA DHS, "the father admitted that he overdosed on methadone a few weeks prior and some pills fell on the floor but were cleaned up." On the day of the near-fatality, the child, who was experiencing "impaired breathing," was flown to a hospital where her toxicology screen was "positive for methadone."
- **Lancaster:** According to media reports in January 2015, a 4-year-old child "fell unconscious after ingesting a drug that is commonly used to treat heroin addiction." The media report continues, "Medics administered Narcan to the girl multiple times before she regained consciousness." <sup>10</sup>
- **Luzerne:** A 6-year-old PA nearly-died "after accidentally drinking her mother's methadone." On the night of the incident the child drank the liquid methadone when she thought it was a soda. The parents upon realizing she had drank the methadone researched how to treat her on the Internet. "Based on the parent's statement it was indicated that the child may have ingested up to 50 milligrams of methadone." The child was taken to the hospital approximately 4 hours after the parents realized she ingested the methadone. "At the time of the incident there were four children in the household, including an 8 month old infant, as well as a 4 year old, 6 year old and 17 year old."
- Montgomery: According to a media report, the 2-year-old child's "death was ruled an accidental combined drug intoxication by a Montgomery County forensic pathologist on July 31, 2015. A toxicology report later identified the presence of both Klonopin a Schedule IV narcotic and Subutex a drug used to treat addiction in Trinity's system."

<sup>&</sup>lt;sup>7</sup> http://www.pacoroners.org/Uploads/Pennsylvania\_State\_Coroners\_Association\_Drug\_Report\_2014.pdf

<sup>&</sup>lt;sup>8</sup> http://triblive.com/news/adminpage/9998362-74/methadone-armstrong-police

<sup>&</sup>lt;sup>9</sup> http://levittownnow.com/2014/11/18/man-charged-in-toddler-sons-drug-overdose/

<sup>&</sup>lt;sup>10</sup> http://lancasteronline.com/news/local/police-medics-use-narcan-to-revive-girl-who-ingested-methadone/article c4aa7b5a-e223-11e5-a363-b3ad71a50c6b.html

<sup>&</sup>lt;sup>11</sup> http://www.timesherald.com/general-news/20160120/lower-providence-woman-charged-in-death-of-2-year-old-daughter?source=most\_viewed

- **Philadelphia:** A 1-year-old child died in Philadelphia in 2015. 12 The child was found in her crib by her mother. The child was "not breathing" and transported to the hospital. "At the hospital it was found that the child tested positive for methadone. The mother said she did not know how the child had ingested methadone. The mother was receiving prescribed methadone treatments at a local clinic. According to the mother, she kept the medication in a locked box out of the way of the children."
- **Philadelphia:** Twin infants nearly-died taken to the hospital after it was difficult to awake the infants. At the hospital, "both girls tested positive for Tetra Hydro Cannabinol and Opioids." There was no explanation as to how the girls may have ingested the drugs.
- Washington: A 7-month-old infant nearly-died later the caregiver of the child "admitted to using heroin the day he was caring for the child." The caregiver told authorities that "he dropped the child on his head." The child was determined to have "a bilateral subdural hematoma with a non-displaced left parietal bone fracture, bilateral retinal hemorrhages and facial bruising." The family "was not known to the agency prior to this report" but the PA DHS summary also notes that the mother "has a history of illegal drug usage" and the mother is now "receiving parenting instruction and drug and alcohol services."

Recommendations from fatality/near-fatality teams have included:

- As children ingesting medication has been a common theme for near fatality and fatality, there
  should be statewide public service announcements that discuss child safety regarding medication
  storage.<sup>13</sup>
- Agency staff will be instructed to request toxicology screens for children who are unconscious and unresponsive, a toxicology screen should be done.<sup>14</sup>
- Improve the communication between BCCYSSA and the drug and alcohol providers in the area and improvement of services by drug/alcohol providers by prioritizing services to mothers of babies/young children.<sup>15</sup>
- The agency has recently had a few cases involving "accidental" ingestion of medication by young children. The Team discussed providing agency staff with education on the appropriate storage of medication so that staff can then review with and educate caregivers.<sup>16</sup>
- A recommendation from MDT that a more efficient collaboration between Delaware County Children & Youth Services and the Office of Behavioral Health is pursued to assist with identifying licensed treatment professionals.<sup>17</sup>
- Determine whether Methadone clinics have a protocol in place for allowing patients with small children to have "take homes" of their methadone and whether they receive education on the dangers of ingestion of the medicine by small children.<sup>18</sup>
- The Department recommends continuous Drug and Alcohol education with particular emphasis
  on the effect substance abuse can have on young children, including accidental and intentional
  ingestion by children.<sup>19</sup>

<sup>&</sup>lt;sup>12</sup> The PA DHS summary includes this child as a 1-year-old child, but an Act 33 Report that appears to be for the same child lists her as a 3-year-old child.

<sup>&</sup>lt;sup>13</sup> http://www.dhs.pa.gov/cs/groups/webcontent/documents/document/c 211654.pdf

<sup>&</sup>lt;sup>14</sup> http://www.dhs.pa.gov/cs/groups/webcontent/documents/document/p\_019116.pdf

<sup>15</sup> Ibid.

<sup>&</sup>lt;sup>16</sup> http://www.dhs.pa.gov/cs/groups/webcontent/documents/document/p 019115.pdf

<sup>&</sup>lt;sup>17</sup> http://www.dhs.pa.gov/cs/groups/webcontent/documents/document/c 112064.pdf

<sup>18</sup> http://www.dhs.pa.gov/cs/groups/webcontent/documents/document/c 124450.pdf

<sup>&</sup>lt;sup>19</sup> http://www.dhs.pa.gov/cs/groups/webcontent/documents/document/p 035328.pdf

#### NAS and Pennsylvania's Congressional Districts

The data included below was prepared in order to provide some overall understanding of the number of infants born onto Medicaid and diagnosed with NAS by Pennsylvania Congressional district. It is important, however, to underscore that these districts can include the cited county, in whole or in part so this NAS data is ultimately difficult to definitively classify by Congressional district.

**United States Senator Bob Casey, Jr.** 

CONTACT:	https://www.casey.senate.gov/contact								
On Twitter:	@SenBobCasey								
Pennsylvania		1,080	1,283	1,502	1,702	1,970	7,537		

**United States Senator Pat Toomey** 

CONTACT:	http://www.toomey.senate.gov/?p=offices								
On Twitter:	@SenToomey								
Pennsylvania		1,080	1,283	1,502	1,702	1,970	7,537		

Congressman Brady - 1st District

CONTACT:	https://brady.house.gov/contact-me/email-me									
On Twitter:	@RepBrady									
	County	2010	2011	2012	2013	2014	Total			
Delaware		57	67	68	75	108	375			
Philadelphia		160	156	227	223	256	1,022			
1st Congressional District 217 223 295 298 364						1,397				
Pennsylvania		1,080	1,283	1,502	1,702	1,970	7,537			

**Congressman Fattah - 2nd District** 

Congression 2 District											
CONTACT:	https://fattah.house.g	https://fattah.house.gov/contact-rep-fattah									
On Twitter:	@chakafattah										
	County	2010	2011	2012	2013	2014	Total				
Montgomery		32	31	41	66	75	245				
Philadelphia		160	156	227	223	256	1,022				
2nd Congress	sional District	192	187	268	289	331	1,267				
Pennsylvania		1,080	1,283	1,502	1,702	1,970	7,537				

<u>Congressman Kelly - 3<sup>rd</sup> District</u>

	https://kelly.house.gov/contact-me									
On Twitter: @MikeKellyPa										
County	2010	2011	2012	2013	2014	Total				
Armstrong	8	14	21	23	19	85				
Butler	23	37	23	37	36	156				
Clarion	8	2	6	10	8	34				
Crawford	4	7	8	24	14	57				
Erie	22	29	37	32	43	163				
Lawrence	23	47	44	39	38	191				
Mercer	7	28	19	26	34	114				
3 <sup>rd</sup> Congressional District	95	164	158	191	192	800				
Pennsylvania	1,080	1,283	1,502	1,702	1,970	7,537				

## Congressman Perry - 4th District

CONTACT: On Twitter:	http://perry.house.gov/contact/ @RepScottPerry									
	County	2010	2011	2012	2013	2014	Total			
Adams		6	5	10	12	11	44			
Cumberland		7	6	12	9	23	57			
Dauphin		11	14	23	18	27	93			
York		21	32	32	44	57	186			
4th Congressi	onal District	45	57	77	83	118	380			
Pennsylvania		1,080	1,283	1,502	1,702	1,970	7,537			

Congressman Thompson - 5th District

<u>Congressman Thompson - 5<sup>th</sup> District</u>									
CONTACT: <a href="https://thompson.ho">https://thompson.ho</a>	use.gov/	contact-	<u>me</u>						
On Twitter: @CongressmanGT									
County	2010	2011	2012	2013	2014	Total			
Cameron	1	3	6	3	5	18			
Centre	3	5	3	4	12	27			
Clarion	8	2	6	10	8	34			
Clearfield	21	26	32	41	28	148			
Clinton	4	3	2	5	4	18			
Crawford	4	7	8	24	14	57			
Elk	6	8	13	11	19	57			
Erie	22	29	37	32	43	163			
Forest	0	0	0	0	0	0			
Huntingdon	1	3	4	7	5	20			
Jefferson	4	4	3	15	8	34			
McKean	7	9	8	7	13	44			
Potter	1	1	5	0	5	12			
Tioga	0	2	3	0	2	7			
Venango	13	15	17	24	34	103			
Warren	0	2	2	5	8	17			
5 <sup>th</sup> Congressional District	95	119	149	188	208	759			
Pennsylvania	1,080	1,283	1,502	1,702	1,970	7,537			

Congressman Costello - 6<sup>th</sup> District

COME COOL	Song Comman Content of District										
CONTACT:	https://costello.house	https://costello.house.gov/contact									
On Twitter:	@RepRyanCostello										
	County	2010	2011	2012	2013	2014	Total				
Berks		25	36	24	47	39	171				
Chester		31	20	18	26	22	117				
Lehigh		5	5	10	9	24	53				
Montgomery		32	31	41	66	75	245				
6th Congress	sional District	93	92	93	148	160	586				
Pennsylvania		1,080	1,283	1,502	1,702	1,970	7,537				

Congressman Meehan - 7th District

CONTACT: <a href="https://meehan.house">https://meehan.house</a> On Twitter: <a href="mailto:@RepMeehan">@RepMeehan</a>	https://meehan.house.gov/contact @RepMeehan									
County	2010	2011	2012	2013	2014	Total				
Berks	25	36	24	47	39	171				
Chester	31	20	18	26	22	117				
Delaware	57	67	68	75	108	375				
Lancaster	27	39	41	41	58	206				
Montgomery	32	31	41	66	75	245				
7th Congressional District	172	193	192	255	302	1,114				
Pennsylvania	1,080	1,283	1,502	1,702	1,970	7,537				

Congressman Fitzpatrick - 8th District

CONTACT:	http://fitzpatrick.hou	http://fitzpatrick.house.gov/contact										
On Twitter:	@RepFitzpatrick											
	County	2010	2011	2012	2013	2014	Total					
Bucks		46	61	67	64	71	309					
Montgomery		32	31	41	66	75	245					
8th Congressional District 78 92 108 130 146						554						
Pennsylvania		1,080	1,283	1,502	1,702	1,970	7,537					

Congressman Shuster - 9th District

CONTACT: <a href="http://shuster.house.gov/contact-bill/">http://shuster.house.gov/contact-bill/</a>										
On Twitter: @RepBillShuster										
County	2010	2011	2012	2013	2014	Total				
Bedford	0	4	5	4	6	19				
Blair	33	32	40	52	42	199				
Cambria	37	37	45	46	41	206				
Fayette	31	44	56	66	89	286				
Franklin	9	15	15	17	20	76				
Fulton	0	0	1	3	1	5				
Greene	6	10	11	22	23	72				
Huntingdon	1	3	4	7	5	20				
Indiana	5	4	16	9	10	44				
Somerset	8	8	13	11	21	61				
Washington	20	30	41	35	51	177				
Westmoreland	49	62	71	69	84	335				
9th Congressional District	199	249	318	341	393	1,500				
Pennsylvania	1,080	1,283	1,502	1,702	1,970	7,537				

### Congressman Marino - 10th District

Congressman Marmo 10 District									
CONTACT: <a href="https://marino.house">https://marino.house</a>	<u>.gov/coi</u>	<u>ntact</u>							
On Twitter: @RepTomMarino									
County	2010	2011	2012	2013	2014	Total			
Bradford	0	1	4	3	4	12			
Juniata	1	0	2	0	0	3			
Lackawanna	14	15	16	18	39	102			
Lycoming	7	4	3	14	9	37			
Mifflin	1	3	7	2	5	18			
Monroe	7	7	16	17	19	66			
Northumberland	2	3	3	6	7	21			
Perry	1	1	10	11	5	28			
Pike	2	2	2	4	7	17			
Snyder	0	0	0	3	1	4			
Sullivan	0	0	0	0	0	0			
Susquehanna	1	3	3	1	8	16			
Tioga	0	2	3	0	2	7			
Union	0	0	0	0	2	2			
Wayne	5	6	0	5	9	25			
10th Congressional District	41	47	69	84	117	358			
Pennsylvania	1,080	1,283	1,502	1,702	1,970	7,537			

Congressman Barletta - 11th District

<u>congressman Barietta - 11<sup>th</sup> District</u>										
CONTACT: <a href="https://barletta.house.gov/contact/email-me">https://barletta.house.gov/contact/email-me</a>										
On Twitter: @RepLouBarletta										
County	2010	2011	2012	2013	2014	Total				
Carbon	5	5	4	3	9	26				
Columbia	0	1	7	5	5	18				
Cumberland	7	6	12	9	23	57				
Dauphin	11	14	23	18	27	93				
Luzerne	39	31	39	51	41	201				
Montour	0	0	1	1	1	3				
Northumberland	2	3	3	6	7	21				
Perry	1	1	10	11	5	28				
Wyoming	2	3	2	6	2	15				
11th Congressional District	67	64	101	110	120	462				
Pennsylvania	1,080	1,283	1,502	1,702	1,970	7,537				

# <u>Congressman Rothfus - 12<sup>th</sup> District</u>

Congressman Rounus - 12 District										
CONTACT: <a href="https://rothfus.house">https://rothfus.house</a>	https://rothfus.house.gov/contact									
On Twitter: @KeithRothfus	@KeithRothfus									
County	County 2010 2011 2012 2013 2014 Total									
Allegheny	179	192	195	196	222	984				
Beaver	17	23	21	34	39	134				
Cambria	37	37	45	46	41	206				
Lawrence	23	47	44	39	38	191				
Somerset	8	8	13	11	21	61				
Westmoreland	land 49 62 71 69 84 335									
12th Congressional District         313         369         389         395         445         1,911										
Pennsylvania	1,080	1,283	1,502	1,702	1,970	7,537				

Congressman Boyle - 13th District

CONTACT:	https://boyle.house.gov/contact									
On Twitter:	@CongBoyle									
County 2010 2011 2012 2013 2014 Total										
Montgomery		32	31	41	66	75	245			
Philadelphia		160	156	227	223	256	1,022			
13th Congre	ssional District	192	187	268	289	331	1,267			
Pennsylvania		1,080	1.283	1.502	1.702	1.970	7,537			

Congressman Doyle - 14th District

congressman boyte 11 bistrict										
CONTACT:	https://doyle.house.gov/contact-me									
On Twitter:	@UsRepMikeDoyle									
County 2010 2011 2012 2013 2014 Total										
Allegheny		179	192	195	196	222	984			
Westmoreland	nd 49 62 71 69 84 335						335			
14th Congressional District         228         254         266         265         306         1,3						1,319				
Pennsylvania		1,080	1,283	1,502	1,702	1,970	7,537			

Congressman Dent - 15th District

CONTACT: <a href="https://dent.house.gc">https://dent.house.gc</a>	: https://dent.house.gov/?p=ContactForm									
On Twitter: @	@									
County 2010 2011 2012 2013 2014 Total										
Berks	25	36	24	47	39	171				
Dauphin	11	14	23	18	27	93				
Lebanon	2	8	9	15	13	47				
Lehigh	5	5	10	9	24	53				
Northampton	8	7	6	15	16	52				
15th Congressional District	51	70	72	104	119	416				
Pennsylvania	1,080	1,283	1,502	1,702	1,970	7,537				

Congressman Pitts - 16th District

CONTACT: On Twitter:	https://pitts.house.gov/contact-me @RepJoePitts								
County 2010 2011 2012 2013 2014 Total									
Berks		25	36	24	47	39	171		
Chester		31	20	18	26	22	117		
Lancaster	Lancaster 27 39 41 41 58 20						206		
1 6th Congressional District         83         95         83         114         119         494									
Pennsylvania		1,080	1,283	1,502	1,702	1,970	7,537		

Congressman Cartwright - 17th District

CONTACT:	http://cartwright.house.gov/contact									
On Twitter:	@RepCartwright									
	County	2010	2011	2012	2013	2014	Total			
Lackawanna		14	15	16	18	39	102			
Luzerne		39	31	39	51	41	201			
Northampton		8	7	6	15	16	52			
Schuylkill		5	5	9	11	13	43			
17th Congre	essional District	66	58	70	95	109	398			
Pennsylvania	1	1,080	1,283	1,502	1,702	1,970	7,537			

Congressman Murphy - 18th District

dong cooman Parphy 10 District											
CONTACT:	ONTACT: http://murphy.house.gov/contact-me1/										
On Twitter:	@RepTimMurphy										
County 2010 2011 2012 2013 2014 Total											
Allegheny		179	192	195	196	222	984				
Greene		6	10	11	22	23	72				
Washington		20	30	41	35	51	177				
Westmoreland		49	62	71	69	84	335				
18th Congressional District 254 294 318 322 380 1,56						1,568					
Pennsylvania		1,080	1,283	1,502	1,702	1,970	7,537				